

2014/15 end of year performance report

Council's Performance

Carol Dear & Si Chun Lam

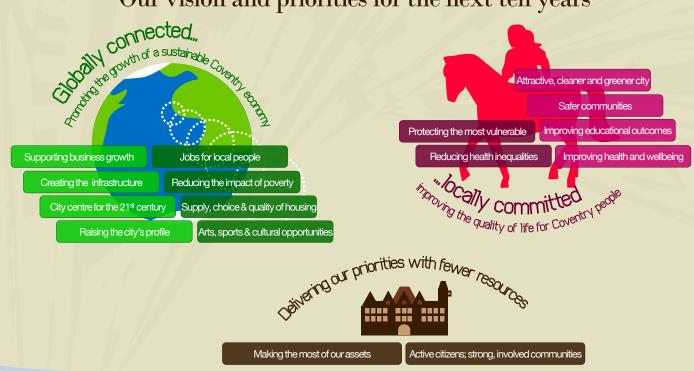
Members' Seminar Presentation Wednesday, 29 July 2015



Coventry A Top Ten City

Revised

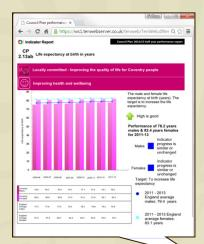
Our vision and priorities for the next ten years



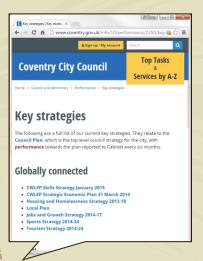


2014/15 end of year performance report

Reporting arrangements









2014/15 end of year performance report

Overall performance



headline indicators are used to measure our progress. Over 60% of indicators have improved or maintained its position – despite continued and sustained reductions to our budget.





2014/15 end of year performance report

Globally connected





STAND OUT CITIES

FOR JOBS & BUSINESS

7.2%
NET GROWTH IN ENTERPRISES

7.940

£299.2m

BUSINESS RATES BASE



FOOTFALL DOWN 3.6%



SUBSTANTIAL NUMBER OF JOBS CREATED IN 2009-2013

HOWEVER...
ARE LOCAL RESIDENTS
GETTING THEM?

REDUCTION IN

UNEMPLOYMENT

TO JUST 7.5% (11,400 RESIDENTS)

LOWEST EVER RATE OF ISA CLAIMANTS

ATJUST 2.1%

32.1% WORKING AGED RESIDENTS
OUALIFIED TO NVO 4+

+++++++

8.2 MILLION

VISITOR TRIPS
CONTRIBUTING

£419 MILLION

TO THE LOCAL ECONOMY

++++++









SLIGHT INCREASE IN ASPIRATIONAL FAMILY HOMES

29.25%
OF PROPERTIES IN
COUNCILTAX
BANDS D-H

31%
INCREASE IN ADULT
CREDIT UNION
MEMBERSHIP







2014/15 end of year performance report

Locally committed





39.2 MILES CARRIAGEWAYS IMPROVED

GOOD OR ACCEPTABLE ROADS [1] (

PRINCIPAL ROADS

80%

UNCLASSIFIED ROADS

NON-PRINCIPAL ROADS

36%

FOOTWAYS



PER 1,000 RESIDENTS

68.6 BIRMINGHAM

67.3 WOLVERHAMPTON

COMPARED TO

RESIDENTS FEELING SAFE



96%

DURING THE DAY



85%

AFTER DARK



GREEN FLAG PARKS & 3 PARK MANAGEMENT PLANS IMPROVING SUPPORT TO **VULNERABLE CHILDREN**

CONTINUING

HIGH NUMBERS OF

LOOKED AFTER CHILDREN

86.3 PER 10,000 UNDER-18S

Coventry

76%

ATTAINED LEVEL 4

AT KEY STAGE 2

52.3%

FIVE GOOD GCSES

INCLUDING ENGLISH & MATHS

LIFE EXPECTANCY

NARROWING

HEALTH INEOUALITIES BETWEEN MOST & LEAST DEPRIVED AREAS

78.2 YEARS FOR MALES

82.4YEARS

FOR FEMALES



WITH LONG TERM SUPPORT

HAVE A PERSONAL BUDGET

82% OF

ADULT

SOCIAL CARE USERS



9% INCREASE DOMESTIC VIOLENCE

15% **INCREASE IN STATUTORY HOMELESSNESS 635 HOUSEHOLDS**





12.1%

INCREASE IN FLY-TIPPING



2014/15 end of year performance report

Delivering our priorities



PROGRAMME SAVINGS















16% OFTRANSACTIONS ARE NOW ONLINE 12% REDUCTION IN FACETO FACE CONTACT

£50 MILLION **COVENTRY** INVESTMENT FUND **OF WHICH** £15 MILLION COMMITTED





Community Cohesion Awards

COUNCILTAX **BUSINESS RATES COLLECTION RATES**









2014/15 end of year performance report

www.coventry.gov.uk/performance/

