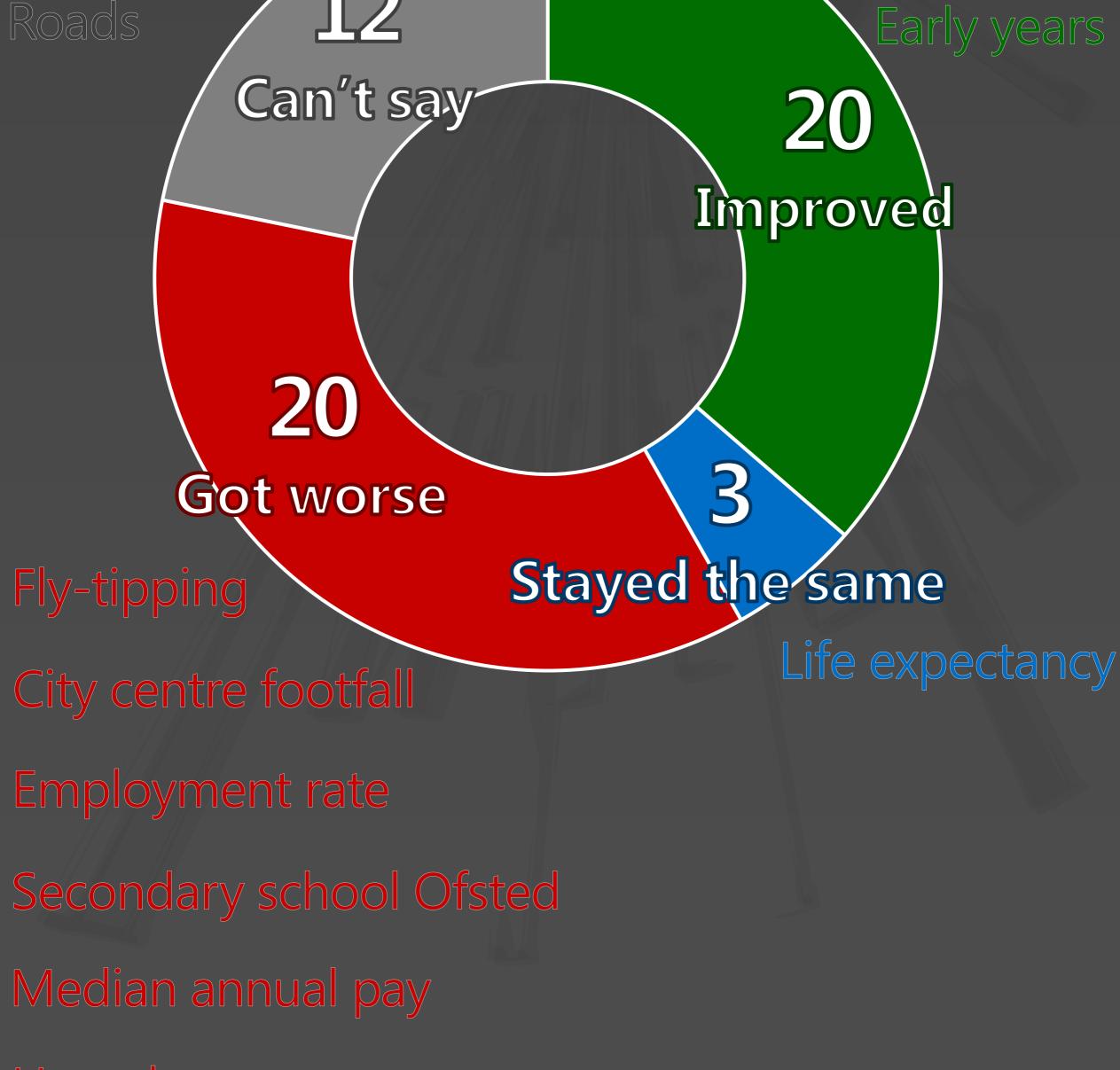


Council Plan 2014/15 half year performance Policy Team · Coventry City Council



Council Plan

headline indicator performance at half year 2014/15



Homelessness

www.coventry.gov.uk/performance/

Coventry City Council




Council Plan 2014/15 half year performance

Policy Team - Coventry City Council



Globally connected promoting the growth of a sustainable Coventry economy



OPEN FOR BUSINESS

In March 2014, there were 7,940 enterprises in Coventry, up from 7,405 in 2013.



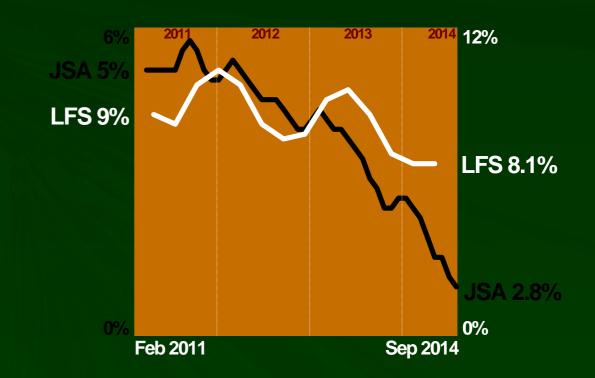
This places us in the **top ten** of metropolitan areas, and compares to...

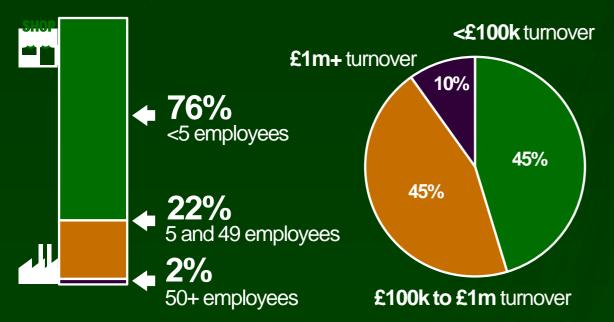
Hartlepool	€ 10.4%	Nottingham	€5.9%
Manchester	1 8.7%	Birmingham	€.9%
Leicester	1 8.0%	Reading	€5.6%
London	0 7.7%	Milton Keynes	€.3%
Coventry	1 7.2%	Warwickshire	1 4.9%
Swindon	1 6.9%	Oxford	1 4.6%

Of Coventry's 7,940 enterprises...

UNEMPLOYMENT: A MIXED STORY

The Jobseekers' Allowance (JSA) claimant count has gone down, but this has not been matched by a decrease in the model-based unemployment rate as measured by the Labour Force Survey (LFS).





Jobs and Growth Strategy

PEOPLE %	50%	100%
Customers assisted by Job Shop	18,000	
	201	4/15 target of 32,000
Unemployed/vulnerable people engaged		4,618 target of 5,000
People helped into employment		1,011 target of 1,200
NEETs supported into work/education/training	169	
INVESTORS+ BUSINESS		target of 250
Investment into the city secured	£48.9m	
	201	14/15 target of £75m
Jobs created in the city and the sub-region		1,206
		target of 1,270
Businesses supported to grow	292	
		target of 430



properties





properties are in the higher Council Tax bands (C to H)





Coventry City Council



Council Plan 2014/15 half year performance

Policy Team · Coventry City Council



Locally committed improving the quality of life for Coventry people





Waste and recycling

39% C recycle for Coventry household waste recycled

Homelessness

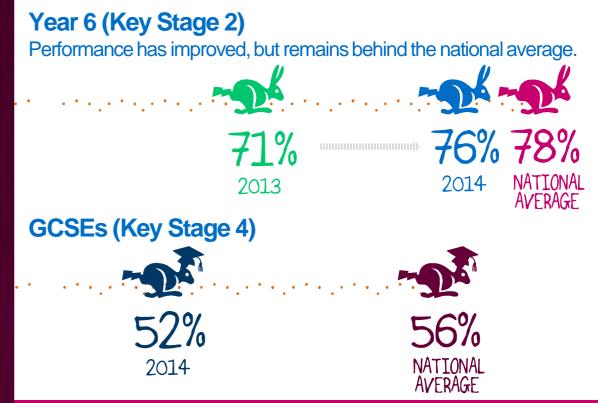
The number of households accepted as statutory homeless has gone up.



730 homelessness cases prevented

Early years

At age five, 60% of children in Coventry who achieved a good level of development - matching the national average



Health



Coventry on the

1, **148** people successfully quit smoking in April-September

Encouraging residents to move more, feel good:



Tweet

Safeguarding children and adults



Coventry MASH Multi Agency Safeguarding Hub began operation September 2014



460 adult safeguarding alerts April-September 2014

Domestic violence and abuse





April-September 2014







Council Plan 2014/15 half year performance

Policy Team - Coventry City Council



Delivering our priorities

maximising use of assets; reducing costs active citizens; strong & involved communities

Reducing operating costs



Council uses fewer buildings savings of £1,506,000 in 2014/15

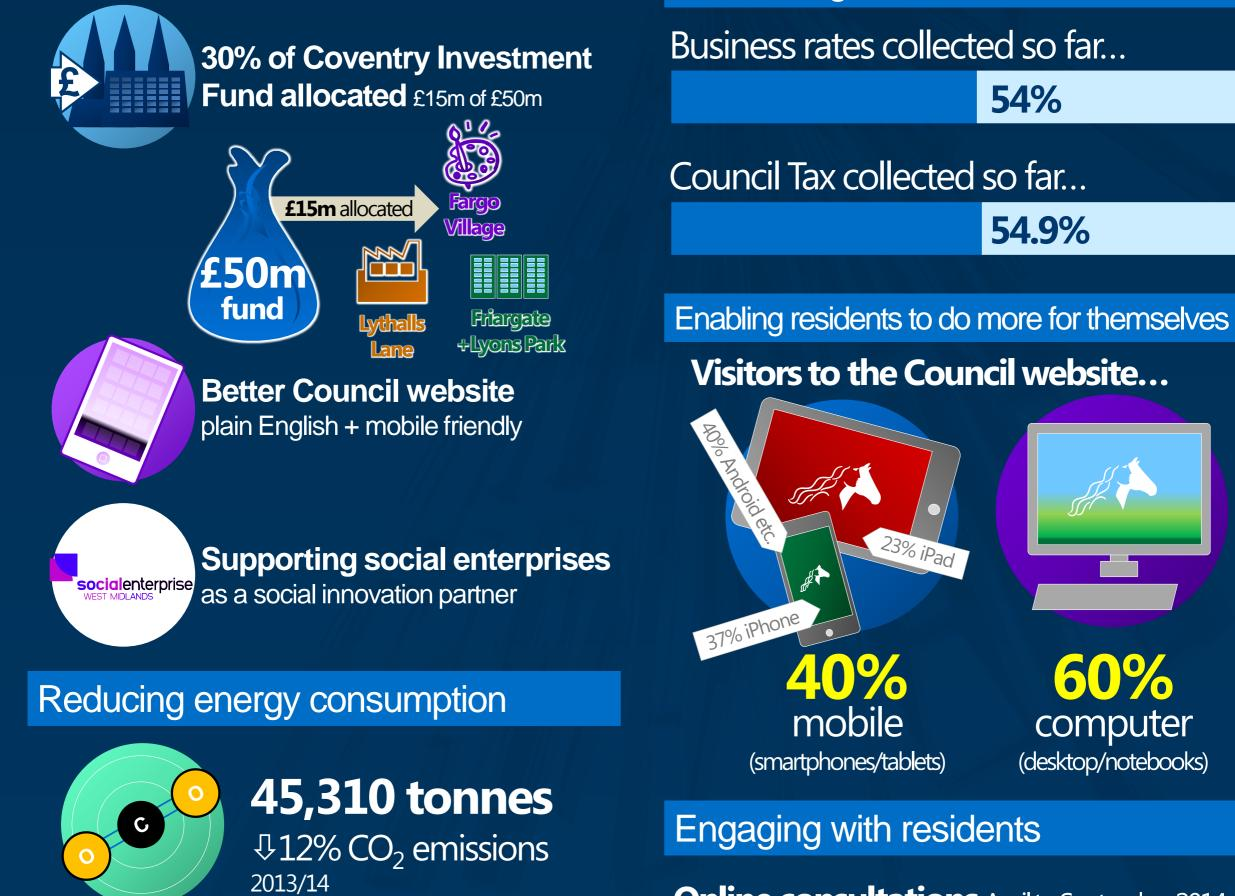
April **19** buildings

September



£15.8m savings

from the transformation programme target of £16.8m missed




124,753,362 kWh

₽12% energy use

Our staff



-205 fte reduction in core staffing since April 2014



3.91 working days lost sickness absence per fte

Maximising our income

Business rates collected so far...



Online consultations April to September 2014



Working with partners





2013/14

New carbon management targets set for 2020



<mark>60%</mark>

computer

(desktop/notebooks)



