Appendices

Appendix A: Supporting information and evidence base to Hot Food Takeaway Supplementary Planning

This is an evidence base focusing on the harms of excess weight and the relationship between hot food takeaways within close proximity of schools and levels of obesity. It provides the evidence to support the requirement shown in section 4.2 in the Hot Food Takeaways Supplementary Planning Document (HFT SPD) with regard to planning applications for hot food takeaways. This appendix covers the impacts of obesity, particularly childhood obesity, and the current situation (locally, regionally and nationally). It also covers information around the concentration of hot food takeaways in different areas. This information has been used to inform requirement 4.1 - concentration of hot food takeaways.

1.1 Excess weight (defined as weight that is in excess of the ideal body weight) and obesity are associated with a myriad of health problems. These include heart disease¹, stroke, high blood pressure, diabetes and arthritis. For example, 90% of adults with type 2 diabetes are estimated to be overweight or obese². Obesity has also been associated with a higher risk of cancer³. The consequences of obesity and excess weight cost the NHS £6 billion annually.⁴ The annual spend on the treatment of obesity and diabetes is greater than the amount spent on the police, the fire service and the judicial system combined.⁵

Obesity has numerous other drawbacks aside from health, including employee absenteeism from work⁶ and social exclusion⁷. Childhood obesity is a major issue facing the UK. It is particularly important due to the adverse implications that childhood obesity has on the economy and society over the long-term, as well as detrimental health outcomes and quality of life for those affected.

Increased obesity from a younger age contributes to a negative impact on the ability of children to live a healthier lifestyle.⁸ Obese children are more likely to be ill, be absent from school due to illness, experience health-related limitations and require more GP appointments than normal weight children⁹. As children constitute the future workforce of an economy, this is also associated with a reduction in employee productivity¹⁰ and increased spending on health care over the

¹ Yudkin, J. S., Kumari, M., Humphries, S. E., & Mohamed-Ali, V. (2000). Inflammation, obesity, stress and coronary heart disease: is interleukin-6 the link?. *Atherosclerosis*, *148*(2), 209-214.

² Coventry Joint Strategic Needs Assessment

³ Wolk, A., Gridley, G., Svensson, M., Nyren, O., McLaughlin, J.K., Fraumeni, J.F., Adam, H.O. (2001). A prospective study of obesity and cancer risk

⁴ Rudolph, Tackling obesity through the healthy child programme: a framework for action

⁵ Health matters: obesity and the food environment (PHE 31/03/2017)

⁶ Finkelstein, N., Hanson T., Huang, C.W., Hirschman, B., and Huang, M. (2010) Effects of problem based economics on high school economics instruction.

⁷ Westermann, S., Rief, W., Euteneuer, F., & Kohlmann, S. (2015). Social exclusion and shame in obesity. *Eating behaviors*, 17, 74-76.

⁸ Janssen, H. G., Davies, I. G., Richardson, L. D., & Stevenson, L. (2017). Determinants of takeaway and fast food consumption: a narrative review. *Nutrition research reviews*, 1-19.

⁹ Wijga A, Scholtens S, Bemelmans W, de Jongste J, Kerkhof M, Schipper M, et al. Comorbidities of obesity in school children: a cross-sectional study in the PIAMA birth cohort. BMC Public Health 2010;10(1):184. 5 Abbasi A, Juszczyk D, van Jaarsveld CHM, Gulliford MC. Body mass index and incident type 1 and type

¹⁰ Cawley, J. (2010). The economics of childhood obesity. *Health affairs*, *29*(3), 364-371.

lifetime¹¹. This clearly illustrates the importance and relevance of the topic of addressing childhood obesity in the UK, if the UK economy and society is to make the most of the available human resources.

Obesity continues to be an important health issue globally. Even though the precise causes contributing to obesity are various, including cultural, environmental and biological factors; one such cause is the heightened consumption of food¹².

1.2 Obesity amongst children in the UK is on the increase ¹³ and in 2016/17, 22.9% of children in reception class (aged 4 to 5) in Coventry have excess weight (including those who are obese), which is lower than regional levels of 24.2 %, but higher than the national level of 22.6% By year 6, these proportions have increased, with 38.2% of children having excess weight (including being obese) for 2016-17 (which is higher in comparison to both 37.1% regionally and to 34.2% nationally).¹⁴ See figures 1 and 2. If trends continue, it is estimated that 1 in 3 people will be obese and 1 in 10 will develop type 2 diabetes by 2034.¹⁵

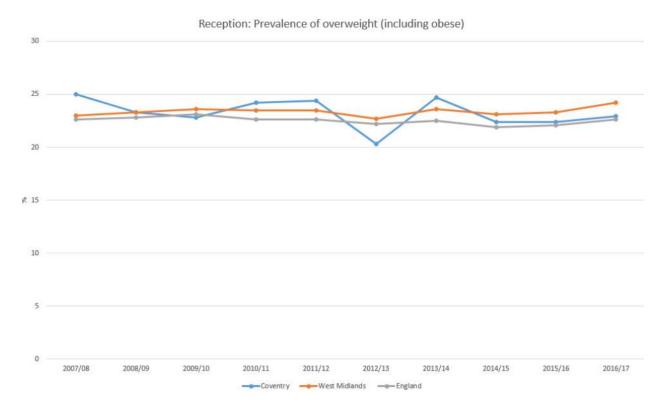


Figure 1 - Reception: Prevalence of overweight (including those who are obese)

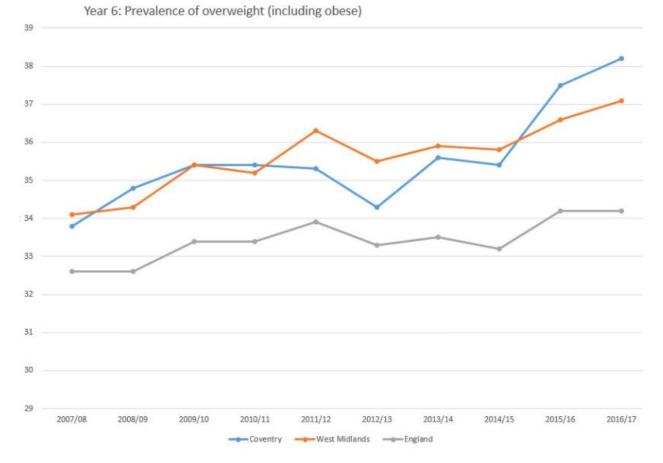
¹⁴ Coventry Join Strategic Needs Assessment

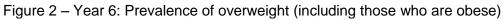
¹¹ Maher, J., Fraser, S., & Wright, J. (2010). Framing the mother: childhood obesity, maternal responsibility and care. *Journal of Gender Studies*, 19(3), 233-247.

¹² Obesities: Future Choices – Project Report. 2nd Edition (Government Office for Science)

¹³ https://www.theguardian.com/society/2017/oct/19/obesity-primary-school-reception-children-nhs-digital-figures

¹⁵ Public Health England: Public health matters: Preventing Type 2 diabetes (Jennifer Smith, 24/05/2018)





Being overweight or obese in early life increases the risk of adult obesity, along with a higher risk of premature mortality in adulthood, see figure 3.

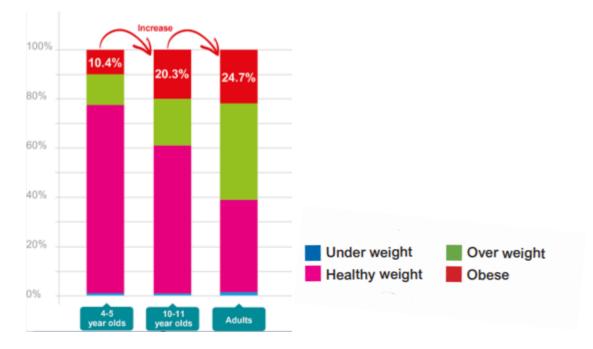


Figure 3: How the provenance of obesity changes over time

Data from 2015 - 2016 indicate that in Coventry, 64% of adults in the city have excess weight (higher than the regional average which stands at 63.9% and the national average at 61.3%) and the prevalence of excess weight and obesity is known to be rising overall.

1.3 A number of studies and mapping exercises suggest that there is a greater number of hot food takeaways and obesity in deprived areas ¹⁶ ¹⁷ ¹⁸ ¹⁹ and that takeaways are likely to be contributing to inequalities in childhood obesity²⁰. There is a clear deprivation-related inequality within Coventry, with proportions of obesity ranging from 17% in Wainbody to 30% in Longford.²¹ This shows that it is in Coventry's most deprived areas that obesity levels are at their highest and therefore reducing obesity levels will help reduce health inequalities in Coventry, supporting the principles behind Coventry being a Marmot City.

Men in the most affluent areas of the city will live, on average, 9.4 years longer than men in the most deprived areas, while for women the difference is 8.7 years. These inequalities in life expectancy and health arise out of inequalities in society - they are not inevitable - and there are ethical, social and economic reasons why they should be prevented. As well as improving health outcomes, reducing inequality in society has been shown to lead to improvements in wellbeing,

¹⁶ Strategies for Encouraging Healthier 'Out of Home' Food Provision. A toolkit for local councils working with small food businesses. Local Government Association

¹⁷ Turbutt, C. Richardson, J. and Pettinger, C. (2018). The impact of hot food takeaways near schools in the UK on childhood obesity: a systematic review of the evidence. *Journal of Public Health.*

¹⁸ Obesity and the environment. Density of fast food outlets. Public Health England

¹⁹ Strategies for Encouraging Healthier 'Out of Home' Food Provision. A toolkit for local councils working with small food businesses. Local Government Association

²⁰ House of Commons Health Committee – Childhood obesity: Time for action. Eighth Report of Session 2017 - 19

²¹ Coventry Joint Strategic Needs Assessment

better mental health, better community and social relations, reduced levels of violence and better educational attainment.

Tackling the causes of health inequalities cannot be done through health services alone. The transfer of public health services to local authorities provided Coventry with an opportunity to continue to broaden the ownership of the health inequalities agenda.

Coventry is committed to delivering rapid change in health inequalities and was one of seven cities in the UK invited to participate in the UK Marmot Network and became a Marmot City. Being a Marmot City has brought together partners from different parts of Coventry City Council and from other public sector and voluntary organisations, whose decisions and activities have an impact on health.

The Marmot principles, from the Marmot Review, Fair Society, Healthy Lives which aim to reduce inequality and improve health outcomes for all have been embedded into the core functions of the council and its partners. Improving health and reducing inequalities in Coventry is not only a priority for the NHS and public health - it is a priority for everyone who is working to improve the lives of people in the city. A policy recommendation from the Marmot Review is to improve the food environment in local areas across the social gradient.

1.4 According to the National Diet and Nutrition survey, just over 1 in 5 children eat a takeaway meal at home at least once a week. This may under-estimate total takeaway food consumption by children, as it does not include takeaway food consumed outside the home.²²

The majority of hot food takeaways offer food which is energy dense and nutritionally poor. Out of home meals generally contain significantly higher intakes of sugar, fat, salt and portion sizes tend to be bigger, as well as usually being cheap and easily available²³. Current daily guidelines for adults in the UK are that men should consume approximately 2500 kcal per day and women approximately 2000 kcal per day. Of this total daily energy intake, not more than 11% (30 g for men and 20 g for women) should be from saturated fat. Adults should reduce their daily intake to less than 6 g of salt per day (SACN). Sampling by Liverpool John Moores University has identified that a single portion of fish and chips can contain between 1076 and 2476 calories and up to 66g of saturated fat and 9.3g of salt, and that a portion of special fried rice contains between 870 and 1942 calories and up to 23g of saturated fat and 14.4g of salt.

Research suggests that at least 25% of calories are now consumed outside the home and that over the past decade consumption of food away from the home has increased dramatically by 29%, a trend driven by a proliferation of hot food takeaways. Research indicates these social and environmental trends could be contributing to rising levels of overweight and obesity in the UK.²⁴ We live in an obesogenic environment, where the less healthy choices are the default (which can lead to excess weight gain and obesity).

The increased focus of academics and researchers on obesity has contributed to emergence of a new area of research which explores the relationship between obesity and food environment and the importance of addressing this.

²² House of Commons Health Committee – Childhood obesity: Time for action. Eighth Report of Session 2017 - 19

²³ Health matters: Obesity and the food environment (31st March 2017). Public Health England

²⁴ Health matters: Obesity and the food environment (31st March 2017). Public Health England

1.5 Studies have shown that people exposed to the highest number of takeaways are 80 per cent more likely to be obese and 20 per cent more likely to have a higher Body Mass Index than those with the lowest number of encounters.²⁵ Coventry has 1.04 takeaways per 1,000 population (compared to a West Midlands average of 1.12 and an England average of 1.09), as shown in figure 5.

| | Takeaway numbers per 1000 population | | | Increase in number of takeaways | | |
|----------|--------------------------------------|------|------|---------------------------------|------|----------------------------|
| | June | June | June | June | Dec | from June 2014 to December |
| | 2014 | 2015 | 2016 | 2017 | 2017 | 2017 |
| West | 0.98 | 1.00 | 0.95 | 1.09 | 1.12 | 13.62% |
| Midlands | | | | | | |
| Coventry | 0.90 | 0.91 | 0.98 | 0.99 | 1.04 | 15.03% |
| England | 0.99 | 1.00 | 1.06 | 1.08 | 1.09 | 10.32% |

Figure 5: Concentration of hot food takeaways²⁶

Although the average number of hot food takeaways in Coventry is currently slightly lower than the regional and national average, the rate of increase is higher. Without any limitations on new hot food takeaway applications you would therefore expect Coventry to have a greater number of takeaways per 1000 population in the future, supporting requirement 4.1 to limit over concentration of hot food takeaways "In areas that have become over concentrated by hot food takeaways, further hot food takeaway applications will not be permitted". Coventry's HFT SPD goes on to say "An area will be classed as over-concentrated with hot food takeaways if the proposed address falls into a LSOA where the number of takeaways per one thousand population exceeds the average for England as per the most up to date data on the FEAT tool (http://www.feat-tool.org.uk/map/)." Currently the average number of takeaways per one thousand population in England is 1.09 per 1000 population.²⁷

These threshold's show compatibility with other Planning Policies in Coventry regarding over concentration of hot food takeaways. For example, the City Centre Area Action Plan states in Policy CC15 "Far Gosford Street will be regarded as a local centre meaning proposals for local shopping provisions will be supported. This will however exclude the provision of any further hot food takeaways (use class A5), which will not be permitted." Currently, there are 6.86 takeaways per 1000 population in the LSOA that Far Gosford Street is in. This would breach the national average for concentration of takeaways in a LSOA (currently 1.09 per 1000 population).

An example where the threshold requirement 4.1 (Concentration of Hot Food Takeaways) would be met would be an application for a hot food take away on the Major District Centre of Brandon Road as the number of takeaways per 1000 population in this LSOA is only 0.57, less than the England average.

²⁵ Burgoine, T., Forouhi, N.G., Griffin, S.J., Wareham, N.J. & Monsivais, P. (2014), 'Associations between exposure to takeaway food outlets, takeaway food consumption, and body weight in Cambridgeshire, UK: population based, cross sectional study', BMJ 2014, 348: g1464

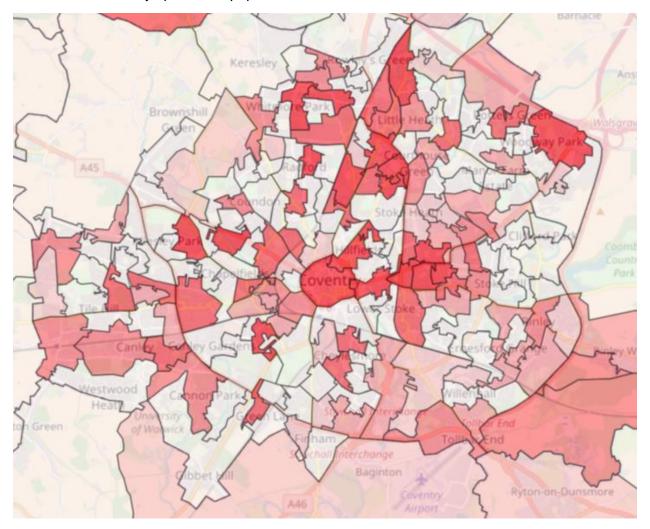
²⁶ Food environment assessment tool (Feat) insert year, UKCRC Centre for Diet and Activity Research (CEDAR), University of Cambridge, http://www.feat-tool.org.uk. Leaflet | Map data © OpenStreetMap | © Crown Copyright and Database Right insert year. OS (100059028) | Copyright and database right © 2017 CEDAR/MRC Epidemiology Unit. All rights reserved.

²⁷ Food environment assessment tool (Feat) insert year, UKCRC Centre for Diet and Activity Research (CEDAR), University of Cambridge, http://www.feat-tool.org.uk. Leaflet | Map data © OpenStreetMap | © Crown Copyright and Database Right insert

Figure 6: Number of Takeaways per 1000 population for defined centres in Coventry ²⁸

| Defined Centre (as per | Number of Takeaways per 1000 | |
|------------------------|--|-------|
| Policy Map) | population (in the corresponding LSOA).* | |
| City Centre | 17.35 | |
| Major District Centre | 1 | 1 |
| Arena Park | 2.29 and 2.41 | |
| Cannon Park | 1.12 | |
| Brandon Road | 0.57 | |
| Eastern Green | 0 | |
| District Centres | | |
| Ball Hill | 2.82, 3.37 and 4.93 | |
| Bell Green | 0 and 2.68 | |
| Brade Drive | 0, 0.62 and 2.81 | |
| Daventry Road | 0, 0.62, 1.88 and 2.16 | |
| Earlsdon | 0.67 and 3.29 | |
| Foleshill | 0.56, 2.77, 3.80 and 7.07 | |
| Jardine Crescent | 0 and 2.08 | |
| Jubilee Crescent | 0 and 4.30 | |
| Local Centres | | |
| Acorn Street | 0 | |
| Ansty Road | 0, 1.20 and 1.30 | |
| Baginton Road | 0.60 | |
| Bannerbrook | 0.39 | |
| Barker Butts Lane | 0, 1.71 and 2.26 | |
| Binley Road | 2.36 and 3.37 | |
| Birmingham Road | 0 | |
| Broad Park Road | 0 and 0.64 | |
| Charter Avenue | 0.77 | |
| Far Gosford Street | 6.86 | |
| Green Lane | 0.60 | |
| Hillfields | 6.65 | |
| Holbrook Lane | 0, 1.21 and 2.80 | |
| Holyhead Road | 4.67 | |
| Keresley North | 0 | |
| Keresley Road | 0.62 | |
| Keresley South | 0 | |
| Longford | 0.51 and 3.21 | |
| Quorn Way | 0.67 | |
| Radford Road | 0 and 2.56 | |
| Station Avenue | 1.52 | |
| Sutton Avenue | 1.38 | |
| Walsgrave Road | 0.69 and 3.21 | |
| Willenhall | 0.52 and 0.64 | |
| Winsford Avenue | 2.80 | |
| | | |

*Where there is more than 1 figure, this indicates that the centre falls into more than 1 LSOA. Whether or not the proposed takeaway will be deemed to meet the required threshold will depend on the exact address within the centre and the number of takeaways per 1000 population for the corresponding LSOA



Number of Takeaways per 1,000 population: ²⁹

Number of takeaways per 1,000 population:

| 0-0 |
|--------------|
| 0.29 - 0.63 |
| 0.63 - 0.74 |
| 0.77 – 1.52 |
| 1.53 – 2.77 |
| 2.80 - 17.35 |

²⁹ Food environment assessment tool (Feat) insert year, UKCRC Centre for Diet and Activity Research (CEDAR), University of Cambridge, http://www.feat-tool.org.uk. Leaflet | Map data © OpenStreetMap | © Crown Copyright and Database Right insert year. OS (100059028) | Copyright and database right © 2017 CEDAR/MRC Epidemiology Unit. All rights reserved.

1.6 Research and reports into the impact of hot food takeaways near schools is an area that continues to expand³⁰. Research has indicated that children attending schools near fast food outlets are more likely to be obese than those whose schools are more inaccessible to such outlets³¹. Further to this, research found that "More frequent takeaway meal consumption in children was associated with unhealthy dietary nutrient intake patterns and potentially with adverse longer term consequences for obesity and coronary heart disease risk³²." Researchers have also successfully identified the link between the hot food takeaway presence within the 400m of schools and childhood obesity³³ ³⁴. Hot food takeaways within easy walking distance of schools can provide an attractive and affordable food option for pupils.

In addition to this a study by Davis and Carpenter³⁵ found that students with fast food restaurant's near their schools consumed fewer servings of fruit and vegetables, consumed more servings of soda, and were more likely to be overweight. The study concluded that exposure to poor quality food environments has important effects on adolescent eating patterns and weight issues, and that 'policy interventions limiting the proximity of fast food restaurants to schools could help reduce adolescent obesity'.

Studies show that food outlets in close proximity to, and surrounding schools were an obstacle to secondary school children eating healthily. Some schools might have a stay-on-site policy during lunch hours, which supports research that has indicated that the most popular time for purchasing food from shops is after school³⁶. Research on the impact of local food environment round schools and its impact on diet, with a specific focus on primary and secondary schools in East London, concluded that the close proximity of hot food takeaway not only influences the obesity of the secondary school students but also the primary school students³⁷. This is because although primary school children are not allowed to leave by themselves, the lack of awareness amongst parents regarding child healthcare and obesity means parents are likely to walk the children to the takeaway. Significant health problems related to obesity start to develop at primary school age and behavior established in early life has been shown to track into adulthood³⁸. As there is a positive relationship between hot food takeaways in close proximity of the school not only in secondary schools, but also primary schools, this HFT SPD specifies schools covering the age

³⁰ Local Government Association (2016) *Tipping the scales: Case studies on the use of planning powers to limit hot food takeaways.*

³¹ Engler-Stringer, R., Ha, L., Gerrard, A. and Muhajarine, N. (2014). The community and consumer food environment and children's diet: a systematic review. *BMC Public Health.* 14 (522)

³² Donin, A., Nightingale, C., Owen, C., Rudnicka, A., Cook, D. and Whincup, P. (2017). Takeaway meal consumption and risk markers for coronary heart disease, type 2 diabetes and obesity in children aged 9-10 years: a cross-sectional study. *Archives of Disease in Childhood*.

³³ Fraser, L. K., Edwards, K. L., Cade, J., & Clarke, G. P. (2010). The geography of fast food outlets: a review. *International journal of environmental research and public health*, 7(5), 2290-2308.

³⁴ Barrett, M., Crozier, S., Lewis, D., Godfrey, K., Robinson, S., Cooper, C., ... & Vogel, C. (2017). Greater access to healthy food outlets in the home and school environment is associated with better dietary quality in young children. *Public health nutrition*, *20*(18), 3316-3325.

³⁵ Davis B, Carpenter C (2009)' *Proximity of fast-food restaurants to schools and adolescent obesity'* American Journal of Public Health Vol 99, No. 3 505-510

³⁶ Sinclair, S. and Winkler, J. (2009). The School Fringe: from Research to Action. Policy Options within Schools on the Fringe. Nutrition Policy Unit, London Metropolitan University

³⁷ Smith, D., Cummins, S., Clark, C., & Stansfeld, S. (2013). Does the local food environment around schools affect diet? Longitudinal associations in adolescents attending secondary schools in East London. *BMC public health*, *13*(1), 70.

³⁸ Craigie, A. M., A. A. Lake, et al. (2011). "Tracking of obesity-related behaviours from childhood to adulthood: A systematic review." Maturitas 70(3): 266-284

range for both primary and secondary schools (including special schools, pupil referral units, sixth form colleges and academies) for the requirement in 4.2.

Another publication reviewed the way in which Planning adds value to obesity prevention programmes. The paper remarked that the planning profession has been stated as an important department that can assist in tackling obesity amongst other health care issues facing the UK society³⁹. This HFT SPD is one such example. This was supported by Lowe et al in 2015⁴⁰ when their analysis showed the importance of tackling obesity in general and particularly how critical the role of the planning authority was.

1.7 To identify an appropriate set of requirements for hot food takeaway applications, Coventry have also reviewed and taken into account approaches by other local authorities in tackling obesity. Appendix C shows a list of relevant planning policy and guidance from other local authorities. This includes the relatively common policy of having a 400m exclusion zone around schools for new hot food takeaway applications. The focus on the 400m circumference rule used by many local authorities who have adopted similar policies is that this distance is approximately equivalent to the 10 minute walking duration (five minutes in each direction)⁴¹. The 400m distance and the resultant 10 minute walking duration leaves sufficient time for pupils to leave school, purchase the hot food and subsequently return for the afternoon lessons.

The rationale underlying the map in Appendix B showing the exclusion zones in close proximity to primary and secondary schools (including special schools, pupil referral units, sixth form colleges and academies) in Coventry follows the same principle. There is acknowledgement that a 400m circumference as the crow flies (used by some local authorities) may have different walking times dependent on the street geography of the area. The exclusion zones in appendix B are based on a 5 minute walk from the entrances of a school, created using RouteFinder ⁴², and therefore include consideration of the street geography and create a more accurate indication of a 5 minute walk from the school gates. This will guide those involved in submitting hot food takeaway applications and those involved in the determination of these applications. Additionally, using this approach will contribute towards avoiding legal challenge when enforcing the requirement in the SPD. For example a planning appeal in Barking and Dagenham was allowed as the Inspector considered that 400m would equate to a 5 minute walk as the crow flies and that taking into account site specific factors the actual journey time from the nearest school would take longer than 5 minutes. As a result, the inspector considered it unlikely that the proposed takeaway would therefore attract customer from pupils of the school ⁴³.

A 10 minute walk was considered as there is some evidence to show that it is this greater distance that can impact on the consumption of food from hot food takeaways by pupils⁴⁴, but this evidence

³⁹ Goodwin, D. M., Mapp, F., Sautkina, E., Jones, A., Ogilvie, D., White, M., ... & Cummins, S. (2014). How can planning add value to obesity prevention programmes? A qualitative study of planning and planners in the Healthy Towns programme in England. *Health & place*, *30*, 120-126.

⁴⁰ Lowe, M., Whitzman, C., Badland, H., Davern, M., Aye, L., Hes, D., ... & Giles-Corti, B. (2015). Planning healthy, liveable and sustainable cities: how can indicators inform policy? *Urban Policy and Research*, *33*(2), 131-144.

⁴¹ Healthy People, healthy places briefing: Obesity and the Environment: regulating the growth of fast food outlets (March 2014)

⁴² <u>http://www.routeware.dk/routefinder5/routefinder.php</u>

⁴³ 122 Fanshawe Avenue, Barking, appeal allowed for a change of use from A2 to A5 takeaway (ref: APP/Z5060/A/11/2167225

⁴⁴ Hot-food takeaways near schools; An impact study on takeaways near secondary schools in Brighton and Hove (September 2011)

is currently limited and therefore Coventry will be using the more robust and evidenced 5 minute walk approach.

1.8 To summarise, the above information shows that obesity, and the long term consequences of obesity, is a growing problem with a significant burden on health and society. In addition, our food choices also directly cause and exacerbate other health risks un-related to obesity – such as the impact of trans-fat use on cardiovascular risk; and impact of salt in food on the risks from high blood pressure.

This appendix also shows that obesity is influenced by many factors, and hot food takeaways are just one of those factors. For this reason, the requirement shown in section 4.2 with regard to planning applications for hot food takeaways within a 5 minute walk of a primary or secondary school (including special schools, pupil referral units, sixth form colleges and academies) is not seen as the sole solution to reducing childhood obesity in Coventry. Coventry City Council and its partners are taking a broader approach to tackling childhood obesity, which the requirements in the HFT SPD can contribute to. More information on this whole systems, holistic approach (including working with schools, healthy eating campaigns and community cooking skills) can be found at Director of Public Health Annual Report 16/17 'Shape-Up'.

1.9 In addition to the other Local Authorities listed in Appendix C that have already implemented similar policy(ies) and requirements, there is a whole host of organisations (locally and nationally) making recommendations for Local Authorities to implement similar planning policy and requirements. These include:

Garden City Standards – Practical Guides for Creating Successful New Communities. Guide 8 (Creating health-promoting environments)

This guide was launched in December 2017 by the Town and Country Planning Association, It includes guidelines for local authority policies to avoid over-concentration of hot-food takeaways and to restrict their proximity to schools, town centres or other facilities aimed at children, young people and families.

Healthy Lives, healthy people – our strategy for Public Health in England.

This government publication explicitly recognises that "health considerations are an important part of planning policy"

Healthy Urban Design Unit – Using the planning system to control hot food takeaways, A good practice guide

Recommends a range of policies or criteria to be used together, including to address:

- A concentration and clustering of hot food takeaways in town or local centres
- Hot food takeaways in close proximity to schools
- Restaurant providing a takeaway service
- Hot food takeaways in new developments
- Residential amenity, such as noise and odour

Healthy Weight, Healthy Lives: A Cross-Government Strategy for England (2008)

In this strategy, the Secretary of State for Health proposed strategy that planning powers should be used to manage the proliferation of fast food outlets, particularly in proximity to parks, showing how long the concept of using planning controls in this way has been considered

Local Government Association (2014) – Tipping the scales

There are several key messages in this document, including use of planning powers as part of a community healthy weight strategy and it also emphasises that planning decisions need to refer to health issues where relevant.

The Marmot Review, Fair Society Healthy Lives

This includes a policy recommendation to improve the food environment in local areas across the social gradient.

National Planning Policy Guidance

This shows the responsibility that local planning authorities have to promote healthy communities. The NPPG states:

 "local planning authorities should ensure that health and wellbeing, and health infrastructure are considered in local and neighbourhood plans and in planning decision making"

National Institute for Health and Clinical Excellence (NICE) - Prevention of cardiovascular disease at population level PH25 (June 2010) and Preventing Type 2 disease – population and community interventions PH35 (May 2011)

National Planning Policy Framework (NPPF)

Identifies that the planning system can play an important role in creating healthy, inclusive communities (paragraph 69)

This further encourages the consideration of health in planning decisions, stating:

- Local planning authorities should "work with public health leads and organisations to understand and take account of the health status and needs of the local population...including expected changes, and any information about relevant barriers to improving health and wellbeing"
- And that planning policies and decision should take account of and support local strategies to improve health and wellbeing for all (para 17)

National Planning Policy Guidance (NPPG)

This identifies a range of issues that could be considered through the plan-making and decision-making processes, including promoting access to healthier food. The NPPG states that particular regard should be given to bringing forward supplementary planning documents that

• Limit the proliferation of certain use classes in identified areas

Local planning authorities and planning applicants could have particular regard to the following issues:

- Proximity to locations where children and young people congregate such as schools
- Evidence indicating high levels of obesity, deprivation and general poor health in specific locations
- Over-concentration and clustering of certain use classes within a specified area
- Odour and noise impact
- Traffic impact
- Refuse and litter

Obesity and the environment: regulating the growth of fast food outlets (Public Health England, Chartered Institute of Environmental Health and Local Government Association)

This acknowledges that the majority of Local Authorities with a policy in place regarding new hot food takeaway applications and proximity to schools use a distance of 400m (taken to be approx. 5 min walk), however at least one Local Authority found the ground covered by pupils was actually a 800m radius during lunchtime and have used this.

Obesity and the food environment (Public Health England, 2017)

This document also discusses using planning policies to tackle obesity, ensuring development avoids over-concentration of hot food takeaways in existing town centres or high streets, and restricts their proximity to schools or other facilities for children and young people and families.

Planning healthy weight environments - a TCPA reuniting health with planning project (December 2014)

This guidance identifies themes and elements of a healthy-weight environment. Amongst others, this includes the food retail theme, with specific elements including that the development should avoid "overconcentration of hot-food takeaways (A5 uses) in existing town centre or high streets, and restrict their proximity to schools or other facilities for children and young people and families"

Shape Up Coventry – The urgency of promoting healthy weight among children and young people

The Director of Public Health Annual Report for 2016 focuses on childhood obesity, one of the most pressing public health concerns and ensuring that the next generation stays a healthy weight. It covers more detail around the negative influence of food outlets on childhood obesity and recognises the fact that adolescents at schools with nearby food outlets tend to be heavier.

This report summarises an approach which encompasses all the factors that affect how much people eat, what they eat and how much physical activity they do to ensure a whole systems approach to tackling childhood obesity.

Appendix B

This map showing the 5 minute walk around a school in this appendices document is for illustration purposes only and is not to be used to identify whether or not a proposed hot food takeaway falls within this exclusion zone. To identify the location of a proposed hot food takeaway in relation to these 5 minute walk zones, a larger scale, interactive map can be accessed at www.coventry.gov.uk.

Walking speeds can vary greatly depending on many factors such as height, weight, age, terrain, surface, load, effort and fitness. The average human walking speed is about 5.0 km per hour (3.1 miles per hour). Specific studies have found pedestrian walking speeds ranging from 4.51 km per hour (2.80 mph) to 4.75 km per hour (29.95 mph) for older individuals and from 5.32 km per hour (3.31 mph) to 5.43 km per hour (3.37 mph) for younger individuals and a brisk walking speed can be around 6.5 km per hour (4.0mph)^{45 46 47}. With this in mind, and to

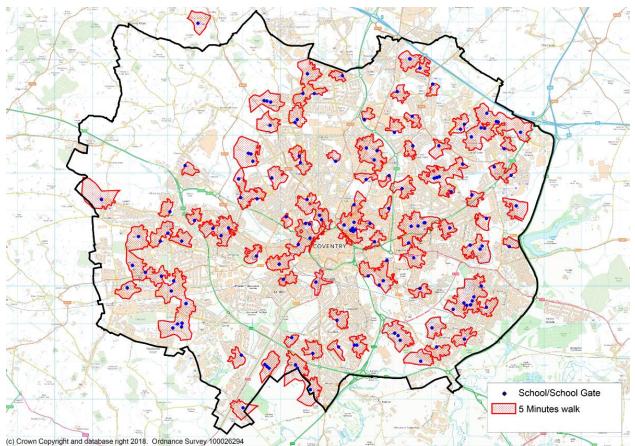
⁴⁵ Study Compares Older and Younger Pedestrian Walking Speeds. TranSafety, Inc. 1997 – 10 -01

⁴⁶ Aspelin, karen (2005-05-25). Establishing Pedestrian Walking Speeds. Portland State University

⁴⁷ About/com page on walking speeds

encompass the variety in age of the pupils, students and families that this requirement is aimed at, this map has been created using the overall average walking speed of 5.0 km per hour (3.1 miles per hour).

Primary and secondary school locations (including for special schools, pupil referral units, sixth form colleges and academies) may change over time, sometimes with new ones opening or an existing one relocating or expanding. In these cases the new location of the gate will automatically have an exclusion zone as per the HFT SPD. Where an existing school closes without a replacement at the same site, the exclusion zone will not apply.



*Any school and/or surrounding 5 minute walk zone falling outside of the Coventry Local Authority area (shown in the black border) is shown for illustrative purposes only.

Appendix C – Other Local Authorities

A number of local authorities have produced planning policies and requirements relating to hot food takeaways and their scope in terms of proximity to schools, concentration, clustering and opening hours. Their scope in these areas has been summarised in brief below. Many local authorities also have policies and requirements around odours, litter and waste product, anti-social behavior, noise, crime and highway safety, which have not been included on the below table.

Some of the below are still going through the adoption process, however the majority have been successfully adopted by the relevant local authority.

| Local Authority | Restrictions on concentration and clustering of hot food takeaways | Restrictions on proximity to schools | Restrictions on opening hours |
|-----------------------|--|--|--|
| Barking & Dagenham | 5% limit on A5 units and/or frontage. No more than two adjoining frontages to be A5; at least two non-A5s between groups of A5. | 400m around primary and secondary schools (measured from the school boundary) | |
| Barnsley | No more than two A5 units are located adjacent to each other; no less than two non-A5 units between groups of A5 units | 400m around primary and secondary schools or Advanced Learning Centre | |
| Birmingham | No more than 10% of units within the centre or frontage to be A5 | | |
| Bolton | | Applications within 400m of a secondary school may be refused | |
| Bradford | | Outside district centres, applications for hot food takeaways will not be allowed within 400m of the boundary of an existing primary or secondary school, youth centred facility, recreation ground or park boundary | If the application is granted, opening hours will be given as a condition dependent on a variety of factors. |
| Brent | Applications will be refused if they will result in: More than 6% of the units within a town centre frontage in A5 uses. More than 1 unit or 15% of the units within a neighbourhood parade, whichever is the greater, in A5 use. less than two non-A5 units between takeaways | An A5 application will not be approved if it is within 400 metres of a secondary school or further education establishment entrance/ exit point | |
| Bristol | | Limiting A5 applications within close proximity (up to 400m) of a school | |
| Bromley | Proposal should not result in an over concentration of food and drink establishments | | The opening hours must not cause any harm, or loss of amenity to nearby residents |
| Central Lancashire | Applications must not result in an over concentration in the centre | 400m or primary or secondary, special school or sixth form college will not be approved | |

| Dudley | No more than 5% of the frontage to be A5 uses No more than two A5 uses will be permitted adjacent to one another | 400m of an existing primary and secondary school or other youth centre facility will not be approved | |
|---------------------------|--|---|--|
| Gateshead | Permission will not be granted where the number of approved A5 establishments, within the ward, equals or exceeds the UK national average, per 1000 population No clustering of A5 uses to the detriment of the character and function or vitality and viability of a centre or local parade or if it would have an adverse impact on the standard amenity for existing and future occupants. Two consecutive A5 uses in any one length of frontage not permitted (Where A5 uses already exist, a gap of at least two non A5 uses is required before a further A5 use is permitted in the same length of frontage) | Applications will not be approved in a 400m radius of entry points to secondary schools, youth centres, leisure centres and parks. Permission will not be granted in wards where there is more than 10% of the year 6 pupils classified as obese | |
| Greenwich | 25% limit on non-A1 frontage | Applications will not be approved within 400m around primary and secondary schools (measured from school boundary) | |
| Halton | No more than 1 unit or 5% in a defined primary frontage or 2 units or 10% in a defined secondary shopping frontage No more than 2 A% units adjacent to each other and no less than 2 non-A5 units between hot food takeaways | Applications will not be approved within 400m of primary, secondary schools, playing fields and children's play spaces | Proximity to primary schools, secondary schools or sixth form colleges to be considered for hours of operation |
| Hammersmith and Fulham | No more than 20% of the length of the local shopping centre frontage as a whole will be permitted to change to food and drinks uses (A3, A4, A5) | Areas where children are likely to congregate – schools, parks and youth facilities | |
| Islington | , <u>,</u> , , , , , , , , , , , , , , , , , | Restrict potential harmful uses such as takeaways when they are in close proximity to schools; or where they are over concentrated | |
| Knowsley | The following must not be exceeded: a) More than 10% of units within town centres being hot food takeaways; b) More than 20% of units within district centres, local centres and shopping parades being hot food takeaways; c) More than two directly adjoining hot food takeaways in a single centre's frontage; and d) Less than two non-hot food takeaway units between individual or groups of hot food takeaway units | | Conditions on opening hours will consider: a) The likely impacts on residential amenity; b) The existence of an established late night economy in the area; c) The existence of a primary or secondary |

| Lambeth | Centre specific restrictions for clustering | Applications will not be approved | school within close proximity of the proposal; and d) The character and function of the immediate area. |
|---------------|--|--|---|
| Lambeur | Centre specific restrictions for clustering | within 400m of secondary or primary school boundary | |
| Leeds | a)No more than two consecutive A5 uses should be located adjoining to each other. b)Between groups of existing A5 uses, there should be at least two non A5 uses. c)Where the parade has fewer than 20 units, no more than 4 A5 units will be permitted in total. | New hot food takeaways will not be permitted within 400 metres of a secondary school main school building except within the boundaries of designated centres | |
| Lewisham | a. the percentage of hot food take-away shops in Major and District Centres does not exceed 5% and in Local Centres does not exceed 10% b. the number of hot food take-away shops in Local Parades of nineteen units or less does not exceed one hot food take-away shop c. the number of hot food take-away shops in Local Parades of twenty or more units does not exceed two hot food take-away shops d. the location and design is acceptable and the p | The Council will not grant planning permission for new hot food take- away shops that fall within 400 metres of the boundary of a primary or secondary school (the exclusion zone). | |
| Manchester | An A5 application will not be approved if it increases the concentration of hot food takeaway ground floor frontages in a centre to more than 10% of all non-residential ground floor frontages. An A5 application will not be approved if it creates a cluster of more than two hot food takeaways together or reduces the number of units between hot food takeaway clusters to less than two non-A5 uses | Limited within 400m of primary and secondary schools | Restriction of opening ours when near primary schools (3pm – 5.30pm) and secondary schools (closed until 5.30pm) |
| Medway | Have restricted A5 uses to 10% in town centres and 15% in neighbourhood and local centres | Buffer zone is set at 400m from both secondary and primary schools. This distance is equivalent to a five-minute walk and it is widely used across the country. | Restriction to the hours of operation of hot food takeaways within 400 metres of schools |
| Newcastle SPD | Regard will be had to: | Hot food takeaways which are located outside of a centre in the | Considerations include: |

| | The potential benefits of the proposal to the wider community; The number of existing hot food takeaway premises in the local area and their proximity to each other; The role and character of the centre or shopping parade and the importance of the number, function and location of shops and other services that would remain to serve the local community; and The existence of vacant shop units and the general retail health of the centre or shopping parade Clustering and concentration of hot food takeaways will be a consideration when reviewing planning applications, certain criteria must be met: That no more than two consecutive hot food takeaways should be located adjacent to each other; Between an individual or multiple, adjacent hot food takeaways, there should be at least two non-hot food takeaway shop units. | retail hierarchy will not be permitted within a designated secondary school exclusion zone (a 10 minute walk) | The likely impacts on residential amenity; The existence of an established evening economy in the area; The character and function of the immediate area; including existing levels of night-time activity and noise. |
|------------------------------|---|---|---|
| Newham | | New applications within 400m around secondary schools will not be approved | |
| Nottingham | | Located at least 400m from secondary schools | |
| North Tyneside | Prevent the development of A5 use in wards where there is more than 15% of the year 6 pupils or 10% of reception pupils classified as very overweight Proposals for A5 uses will be permitted unless: a. It would result in a clustering of A5 uses to the detriment of the character, function, vitality and viability of the defined centres or it would have an adverse impact on the standard of amenity for existing and future occupants of adjacent land and buildings. b. There are two or more consecutive A5 uses in any one length of frontage, a gap of at least two non A5 use shall be required before a further A5 use will be permitted in the same length of frontage. | Prevent the development of A5 use within a 400m radius of entry points to all middle and secondary schools, as shown on the Policies Map. | |
| North West Leicestershire | No more than 10% of the total commercial units in specified centres, to be A5 units | | |

| | No more than two A5 units to be located adjacent to each other | | |
|------------------------|---|---|---|
| Nuneaton & Bedworth | The proposal will be permitted provided they [] do not increase the number of units under the A3-A5 use class to over 30% of the centre's total usage | The proposal will be permitted provided they [] are not within 400m of the boundary of a secondary school | |
| Rochdale | a)More than 5% of the total ground floor units within a defined Primary Shopping Area being hot food takeaways; b)More than 10% of the total ground floor units within a defined Secondary or Central Shopping Area being hot food takeaways; c)More than 20% of the total ground floor units within an area of a defined centre, outside the above areas, being hot food takeaways; d)More than two hot food takeaways being located adjacent to each other; and v. Any fewer than two non-A5 units between hot food takeaways. | No new Hot Food Takeaways within a 400m Buffer of a secondary school | Restrictions on hours of opening maybe imposed as a condition |
| Rossendale | Regard will be had to the number of existing hot food takeaway establishments in the immediate area and their proximity to each other. | With regard to proposals which fall outside town centre and local parade locations, hot food takeaways will be resisted where the proposal would fall within: 1. 200m of the boundary of an existing school or youth centred facility 2. 200m of a park boundary. | |
| Rotherham | Hot Food takeaways will be permitted within town, district and local centres (outside of Primary and secondary Shopping Frontages) where they: a)Would not result in more than 10% of the ground floor units within a defined town or district centre being hot food takeaways; or b)Would not result in more than 25% of the ground floor units within a defined local centre being hot food takeaways; and c)Would not result in more than two A5 units being located adjacent to each other; | Hot food takeaways (including A3 restaurants with takeaway facilities will not be permitted whete they are within 800m of a primary school, secondary school or college (measures in a straight line from any pedestrian access to the school or college) | |
| Salford | When considering whether a proposed hot food takeaway would result in an over-concentration of such uses, regard will be had to a variety of fields, including: | To control the availability of hot food takeaways near schools so that "Where a hot food takeaway is | To limit hours of opening so that "Within an area that is |

| | a)the number of existing hot food takeaway establishments in the immediate area and their proximity to each other; b)the importance of the location for local shopping; c)the type and characteristics of other uses | proposed within 400 metres of a secondary school, planning permission will only be granted subject to a condition that the premises are not open to the public before 5pm Monday to Friday and there are no over the counter sales before that time." The 400 metre control zone is set as the equivalent of a 10 minute walk from the school. | primarily residential in character, the hours of opening will be restricted to 8am to 10pm on Mondays to Saturdays, with no opening on Sundays and bank holidays." |
|----------------|---|--|---|
| Sandwell | Percentage Limit of Hot Food Takeaways in Centres and Parades of Shops: a)Centres with 40 or more units to have no more than 7% of frontages occupied by hot food takeaways; b)Centres with less than 40 units to have no more than 12% of frontages occupied by hot food takeaways No more than 2 adjacent HFTs (at any location) | No new hot food takeaway developments will be permitted where they are within 400m of secondary school or college site (as measured in a direct line from the school entrance(s) used by pupils/students) | |
| Sefton | Planning permission will only be granted provided that it will not result in the percentage exceeding 5% of total commercial units of the centre. If less than 20 units at in a centre, no more than 1 hot food takeaway unit will be permitted | | Restriction zone established around secondary schools and colleges (400m restriction zone) limits opening hours until after 5 pm Monday to Friday. Hours of operation to be established on a case by case basis |
| South Tyneside | | Planning permission will not be granted for A5 uses in areas where the levels of obesity in Year 6 pupils is over 10% Outside of designated town and district shopping centres, proposals for new A5 hot food takeaway uses will only be permitted where the premises are not within 400m of a secondary school boundary | |

| Southwark | Not to be above 1 per 21 premises (10 on either side of the proposal) The number of A5 premises are not more than 5% of the total number of units in the protected shopping frontages | To be further than 400m from any secondary school boundary | |
|------------------|---|--|---|
| St Helens | No more than 5% of units in the centre or frontage being A5 No more than two adjoin frontages to be A5 | 400m around primary and secondary schools and sixth form college either within or outside Local Education Authority control | |
| Stockton-on-Tees | Within designated centres, applications for hot food takeaways will be supported providing this will not result in harmful over-concentration in the area | | |
| Stoke | Restrictions include: Within primary frontages in the City Centre and town centres, no more than 10% of the frontage will be in A5 use. Within secondary frontages in the City Centre and town centres, no more than 20% of the frontage will be in A5 use. No more than 2 hot food takeaway's being located adjacent each other; • At least 2 non-hot food takeaway units between a group of hot food takeaway units. | Planning permission will not be granted for new hot food takeaway premises within School Exclusion Zones, i.e. within 400m of all secondary schools. The 400m distance will be measured from the school's main entrance. | In determining planning applications for hot food takeaways it may be necessary to control the opening hours by planning condition, to minimise any impact on the local environment and amenity. |
| Tower Hamlets | No more than 5% of units to be A5 within the defined areas No less than two non-A5 units between groups of hot food takeaways | 200m around primary and secondary schools, youth club and/or local authority leisure centre | 200m – 400m from schools may be permitted with hours of operation conditioned |
| Wakefield | 5% limit on A5 units and/or frontage Must not create a continuous frontage of more than 3 non- retail (A3-A5) uses No more than two adjoining frontages to be A5; at least two non-A5s between groups of A5s Must not result in more than 25% of the total length of primary shopping frontage in any one street or of any one block being in non-retail use | Proposals for hot food takeaways located within 400m of schools and outside centres identified on the Policies Map will not be supported. | |
| Waltham Forest | 5% limit on A5 frontage; no A5 within 400m of existing A5 [outside designated area] No more than two adjoining frontages to be A5; at least two non-A5s between groups of A5 | Hot food takeaways will be resisted where they fall within 400m around schools, youth centres and park boundaries | |
| Wandsworth | | Applications for hot food takeaways will not be approved were they would result in an over- | |

| | | concentration of A5 uses within walking distance of school or colleges (400m) where this could undermine their healthy eating initiatives. | |
|----------------|--|---|--|
| Waltham Forest | Appropriate concentrations of A5 uses will be assessed based on the following: a)Within Primary, Secondary and Retail Parade Zones^A No more than 5% of the units shall consist of A5 uses Within Tertiary Zones b)outside designated centres No more than 1 A5 unit will be allowed within 400m of an existing A5 unit c) No more than two A5 units should be located adjacent to each other. 2. Between individual or groups of hot food takeaways d)there should be at least two non A5 units | Hot food takeaway shops will be resisted where the proposal will: 1. Fall within 400m of the boundary of an existing school or youth centred facility (e.g. YMCA, after school clubs). 2. Fall within 400m of a park boundary. | |
| Warrington | In Primary Shopping Frontages, hot food takeaways will not be permitted if they a)Create a continuous frontage of more than three non- retail uses (classes A3 - A5), or 20 metres of non-retail uses; b)Result in more than 25% of the total length of primary shopping frontage in any one street or of any one block being in non-retail use. | Proposals for hot food takeaways located within 400 metres of schools and outside centres identified on the Polices Map will not be supported. | |
| Wolverhampton | In all centres - no more than two consecutive ground floor shop units in the centre should be occupied by Hot Food Takeaways In centres with more than 40 units, no more than 10% of ground floor shop units in total and no more than 10% of ground floor shop units. In centres with less than 40 units – no more than 15% of ground floor shop units in total and no more than 15% of ground floor shop units in any frontage | New applications within 400 m of a secondary school, 'as the crow flies' will not be approved | |
| Worcester | The proposed use must not cause the proportion of units in food/drink (use class A3) use to exceed 20% in the areas defined as approach corridors and St John's district shopping centre as shown on the proposals map The proposal must be compliant with the Local plan policies (Appendix 4) with regards to the proportion of units within a geographical area (e.g. in some centres the | When applications for Takeaway Food Outlets within close proximity of schools, colleges and community centres (400m) are received, the relevant organisations should be consulted. | |

| proposed use must not result in a continuous frontage of | |
|---|--|
| more than two non-retail units. (units are defined as a | |
| shopfront width of about 6 metres (20 feet) larger units will | |
| be assessed in terms of unit lengths) | |